

24V/200mA Output

Isolated DC/DC converter

BP5510-24

Absolute Maximum Ratings

(Ta=25°C)

Parameter	Symbol	Limits	Unit	Conditions
Input voltage	Vin	15	V	DC
Operating temperature range	Topr	-20 to +80	°C	
Storage temperature range	Tstg	-25 to +85	°C	
Allowable maximum surface temperature	Tsmax	100	°C	Ambient temperature + the module self-heating≤Tcmax
Maximum output current (PEAK)	lopeak	200	mA	
Withstand voltage	Vz	500	Vrms	For 1 minute

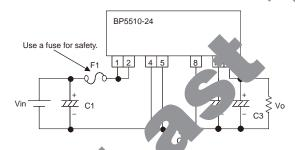
Electrical Characteristics

(Vin=12V, Io=200mA, Ta=25°

Parameter	Symbol	Min.	Тур.	Max.	Unit	Conditions
Input voltage	Vin	10.8	12.0	13.2	V	DC
Output voltage	Vo	22.8	24.0	25.2	V	
Output current	lo	0	-	200	mA	
Load regulation	Vr	-	0.5	1.0	V	lo=0 to 200m/
Line regulation	VI	-	0.04	0.1	V	Vin=10.8 to 13.2 JmA
Output ripple voltage	Vp	-	0.03	0.15	Vp-p	*1
Power conversion efficiency	η	78	83	-	%	

^{*1} The output ripple voltage may vary depending on the capacitance, environment, and location of periph Especially right attention has to be paid to aluminum electrolytic capacitor because ESR color as great output ripple voltages increase.

Application circuit



PIN TO.	Function
1	Input terminal (+)
2	Input terminal (+)
3	Not used
4	Input terminal (-)
5	Input terminal (-)
6	Not used
7	Not used
8	Output terminal (-)
9	Not used
10	Capacitor connect terminal
11	Output terminal (+)

Be sure uate it under the condition that it is mounted by your product. Especially, where output current never exceeds a maximum rating with current products.

External Components Settings

F1: Fuse Please make sure to use a fuse 2.5A.

C1: Input Capacitor Rated voltage: 25V or higher 100 to $220\mu F$ Low impedance for power supply

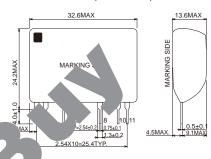
C2: Output Capacitor Rated voltage: 50V or higher 100µF Low impedance for power supply

 $\hbox{C3: Output Capacitor} \qquad \qquad \hbox{Rated voltage: 50V or higher} \ \ 100 \ to \ 470 \mu F \ \ Low \ impedance \ for \ power \ supply$

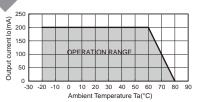
C4: Noise Reduction Capacitor Rated voltage: AC500V or higher $\,4700pF$ to $\,0.1\mu F$

Film or ceramic capacitor

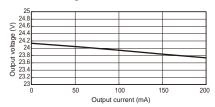
Dimensions (Unit : mm)




erating Curve



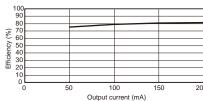
Load Regulation



Line Regulation



Conversion Efficiency



Operation Notes

- •Please use a low impedance capacitor for power supply.
- •Please set a capacitor near the module. If a capacitor is far from it, there is some case that output ripple voltage or radiation noise become big.
- •Be sure to use fuse for safety.
- •Please take the start-up time of input voltage within 20ms. There is fear of destruction by overinput current if it is more than 20ms.

Power Module Usage Precautions

Safety Precautions

- 1) The products are designed and manufactured for use in ordinary electronic equipment (i.e. AV/OA/ telecommunication/amusement equipment, home appliances). Please consult with the Company's (ROHM) sales staff if intended for use in devices requiring high reliability (e.g. medical/transport/ aircraft/spacecraft equipment, nuclear power/fuel controllers, automotive/safety devices) and whose malfunction may result in injury or death. In this case, failsafe measures must be taken, including the following:
 - [a] Installation of protection circuits in order to improve system safety
 - [b] Incorporation of redundant circuits in the case of single-circuit failure
- 2) The products are designed for use under normal conditions. Application in special environments can cause a deterioration in product performance. Therefore, verification and confirmation of product performance, prior to use, is recommended. The following environments are considered to be 'special':
 - [a] Outdoors, exposed to direct sunlight or dust
 - [b] In contact with liquids, such as water, oils, chemicals, or organic solvents
 - [c] In areas where exposure to the sea air or corrosive gases (i.e. Cl₂, H₂S, NH₃, SO₂, an occur
 - [d] In places where the products may be in contact with static electricity or electron energy aves
 - [e] In proximity to heat-producing items, plastic cords, or flammable materials
 - [f] In contact with sealing or coating products, such as resin
 - [g] In contact with unclean solder or exposed to water or water-solutions agents used after soldering
 - [h] In areas where dew condensation occurs
- 3) The products are not designed to be radiation resistant
- 4) The Company is not responsible for any problems resulting from use of the products under conditions not recommended herein.
- 5) The Company should be notified of any product safety issue periodically monitored by the customer.

Application Notes

- 1) A sufficient margin must be allowed if changes are made to the peripheral circuit due to variations in the inherent tolerances of the expression of the example application of the example application
- 2) The application example, their constants, and other types of information contained herein are applicable only when the present accordance with standard methods.
 - Therefore, if makes the action is intended, sufficient consideration to external conditions must be made.

Notes Regarding Industrial Property

- 1) The specifications included herein contain information related to the Company's industrial property. Their use other than pertaining to the relevant products is forbidden. Duplication and/or disclosure to a third party without express written permission is strictly prohibited.
- 2) Product information and data, including application examples, contained in the specifications are for reference purposes only; the Company does not guarantee the industrial/intellectual property rights or any other rights of a third party. Accordingly, the Company shall not bear responsibility for:
 - [a] Infringement of the intellectual property rights of a third party
 - [b] Problems arising from the use of the products listed herein
- 3) The Company prohibits the purchaser from exercising or using the intellectual/industrial property rights or any rights belonging to or are controlled by the Company, other than the right to use, sell, or dispose of the products.

Notes

- 1) The information contained herein is subject to change without notice.
- Before you use our Products, please contact our sales representative and verify the latest specifications.
- 3) Although ROHM is continuously working to improve product reliability and quality, semiconductors can break down and malfunction due to various factors. Therefore, in order to prevent personal injury or fire arising from failure, please take safety measures such as complying with the derating characteristics, implementing redundant and fire prevention designs, and utilizing backups and fail-safe procedures. ROHM shall have no responsibility for any damages arising out of the use of our Poducts beyond the rating specified by ROHM.
- 4) Examples of application circuits, circuit constants and any other information contained herein are provided only to illustrate the standard usage and operations of the Products. The peripheral conditions must be taken into account when designing circuits for mass production.
- 5) The technical information specified herein is intended only to show the typical functions of and examples of application circuits for the Products. ROHM does not grant you, explicitly or implicitly, any license to use or exercise intellectual property or other rights held by ROHM or any other parties. ROHM shall have no responsibility whatsoever for any dispute arising out of the use of such technical information.
- 6) The Products are intended for use in general electronic equipment (i.e. AV/OA devices, communication, consumer systems, gaming/entertainment sets) as well as the applications indicated in this document.
- 7) The Products specified in this document are not designed to be radiation tolerant.
- 8) For use of our Products in applications requiring a high degree of reliability (as exemplified below), please contact and consult with a ROHM representative : transportation equipment (i.e. cars, ships, trains), primary communication equipment, traffic lights, fire/crime prevention, safety equipment, medical systems, servers, solar cells, and power transmission systems.
- Do not use our Products in applications requiring extremely high reliability, such as aerospace equipment, nuclear power control systems, and submarine repeaters.
- 10) ROHM shall have no responsibility for any damages or injury arising from non-compliance with the recommended usage conditions and specifications contained herein.
- 11) ROHM has used reasonable care to ensure the accuracy of the information contained in this document. However, ROHM does not warrants that such information is error-free, and ROHM shall have no responsibility for any damages arising from any inaccuracy or misprint of such information.
- 12) Please use the Products in accordance with any applicable environmental laws and regulations, such as the RoHS Directive. For more details, including RoHS compatibility, please contact a ROHM sales office. ROHM shall have no responsibility for any damages or losses resulting non-compliance with any applicable laws or regulations.
- 13) When providing our Products and technologies contained in this document to other countries, you must abide by the procedures and provisions stipulated in all applicable export laws and regulations, including without limitation the US Export Administration Regulations and the Foreign Exchange and Foreign Trade Act.
- 14) This document, in part or in whole, may not be reprinted or reproduced without prior consent of ROHM.



Thank you for your accessing to ROHM product informations. More detail product informations and catalogs are available, please contact us.

ROHM Customer Support System

http://www.rohm.com/contact/