C-006. DC-DC Buck Converter Vo=250V, Io=20A ROHM Solution Simulator Schematic Information

2023. Feb 64UG123E Rev.004

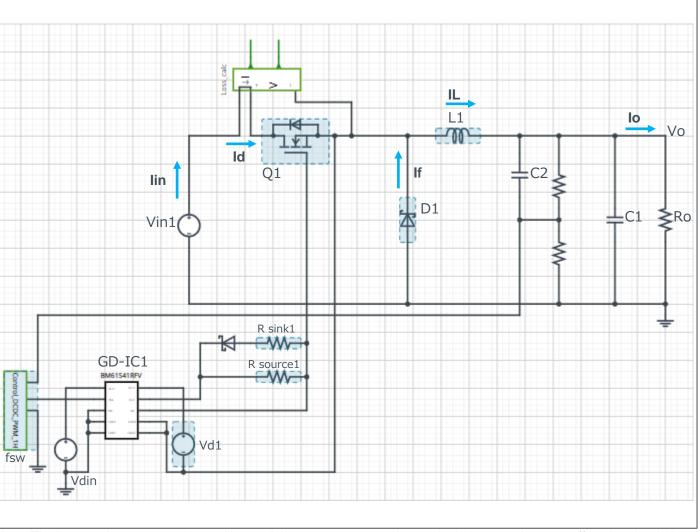
Simulation Parameters

Component name	Component	Default	Simulation Setting Range
Vin1	Input voltage	800Vdc	
Vo	Output voltage	250Vdc	
lo	Output current	20Adc	
fsw	Switching frequency	50kHz	10k – 300kHz
Tj	Temperature	100°C	
Vd1	Gate Drive voltage H	18V	10 – 20V
Vdin	Signal voltage level	5V	

Devices

Component Name	Component	Default	Simulation Setting Range
Q1	SIC MOSFET	Selectable	
D1	SiC SBD	Selectable	
GD-IC1	Gate Driver	BM61S41RFV-C	
R sink1	Resistor for sink	ESR18 2Ω	0.1 -
R source1	Resistor for source	ESR18 5Ω	0.1 -
L1	Inductor	200µH	10μH - 2mH
C1	Capacitor	10μF	10μF - 1mF
C2	Capacitor	20pF	1pF - 1nF
Ro	Output Resistor	{Vo/lo}	

Simulation Circuit



Note: The Loss_calc component is a utility module to support power loss calculation and does not affect the simulation P. 1 results of circuit operation or performance.

C-006. DC-DC Buck Converter Vo=250V, Io=20A



2022 5-6

ROHM Solution Simulator Schematic Information

Selectable Devices

Component Component Product No. feature Q1 SIC MOSFET SCT2080KE 1200V, 80mΩ, 40A SCT2120AF 650V, 120mΩ, 29A SCT2160KE 1200V, 160mΩ, 22A SCT2280KE 1200V, 280mΩ, 14A SCT2450KE 1200V, 450mΩ, 10A SCT2750NY 1700V, 750mΩ, 6A SCT2H12NZ 1700V, 1150mΩ, 3.7A SCT3017AL 650V, 17mΩ, 118A SCT3022AL 650V, 22mΩ, 93A SCT3022KL 1200V, 22mΩ, 95A SCT3030AL 650V, 30mΩ, 70A 1200V, 30mΩ, 72A SCT3030KL SCT3040KL 1200V, 40mΩ, 55A SCT3060AL 650V, 60mΩ, 39A SCT3080AL 650V, 80mΩ, 30A SCT3080KL (*) 1200V, 80mΩ, 31A SCT3105KL 1200V, 105mΩ, 24A SCT3120AL 650V, 120mΩ, 21A SCT3160KL 1200V, 160mΩ, 17A

Selectable Devices

	64UG123E Rev.004
Product No.	feature

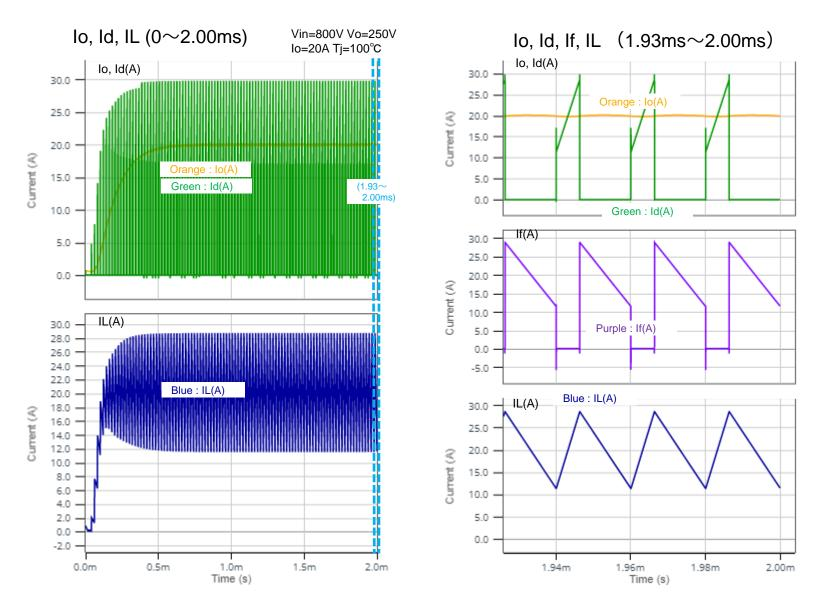
Component name	Component	Product No.	feature
D1	SiC SBD	SCS205KG	1200V, 5A
		SCS206AG	650V, 6A
		SCS208AG	650V, 8A
		SCS210AG	650V, 10A
		SCS210KG	1200V, 10A
		SCS212AG	650V, 12A
		SCS215AG	650V, 15A
		SCS215KG	1200V, 15A
		SCS220AG	650V, 20A
		SCS220KG (*)	1200V, 20A
		SCS302AHG	650V, 2A, High surge resistance
		SCS304AHG	650V, 4A, High surge resistance
		SCS306AHG	650V, 6A, High surge resistance
		SCS308AHG	650V, 8A, High surge resistance
		SCS310AHG	650V, 10A, High surge resistance
		SCS312AHG	650V, 12A, High surge resistance
		SCS315AHG	650V, 15A, High surge resistance
		SCS320AHG	650V, 20A, High surge resistance

^{*} Default device

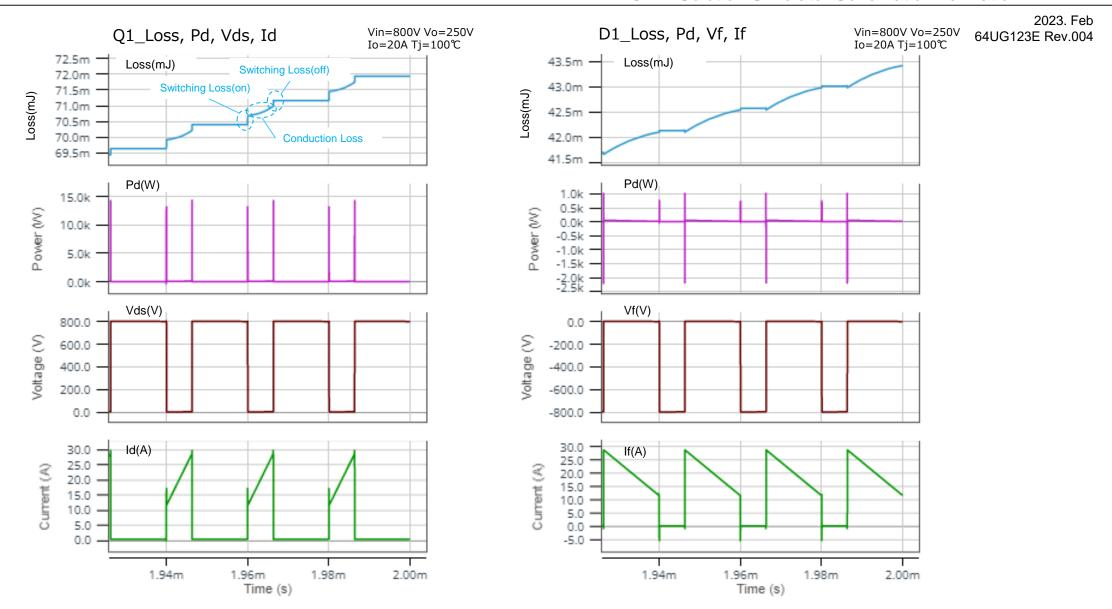
^{*} Default device



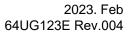
2023. Feb 64UG123E Rev.004

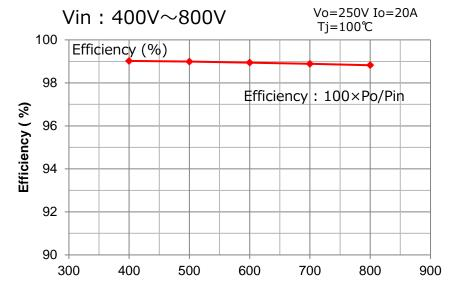


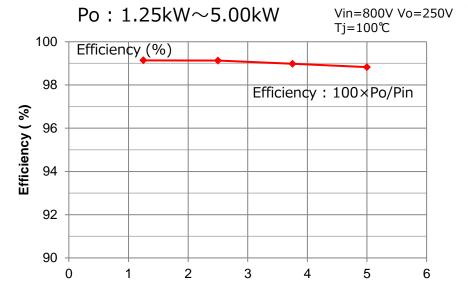


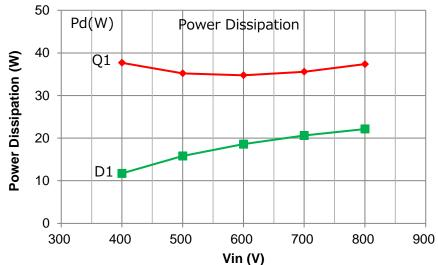


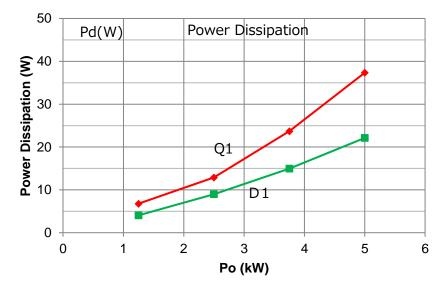












Pd(W)

Q1

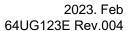
D1

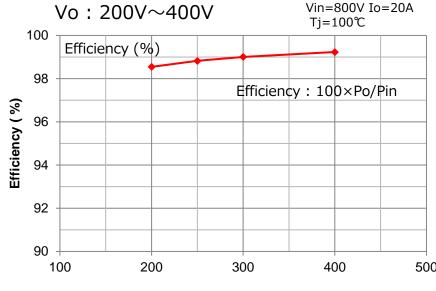
200

Power Dissipation (W) 30 20 10

100








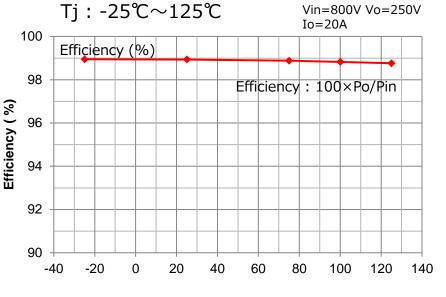
Power Dissipation

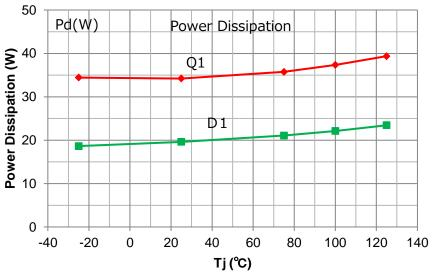
300

Vo (V)

400









2023. Feb 64UG123E Rev.004

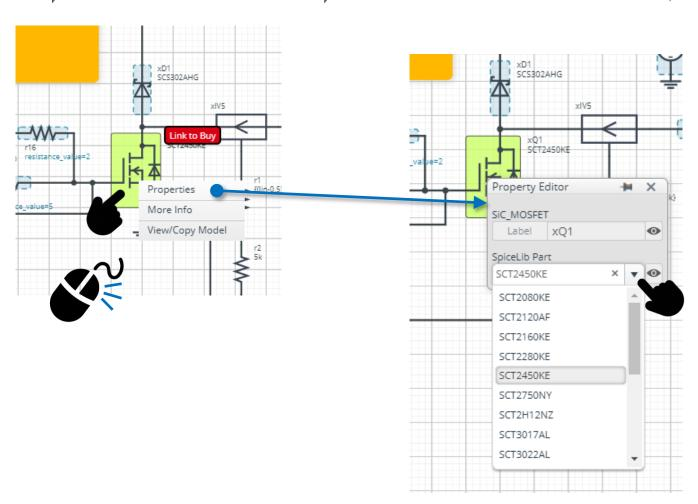
Right-click on the device



Select Properties Pull down "SpiceLib Part"



Select the product



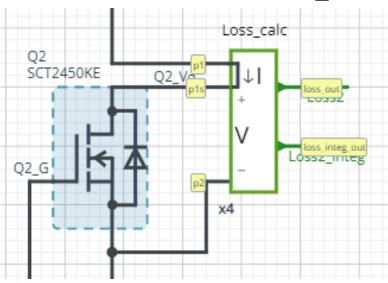
Loss Calculation Model



Loss Calculation Model outputs the instantaneous value of power loss and its integration.

2023. Feb 64UG123E Rev.004

Loss calculation model 'Loss_calc'

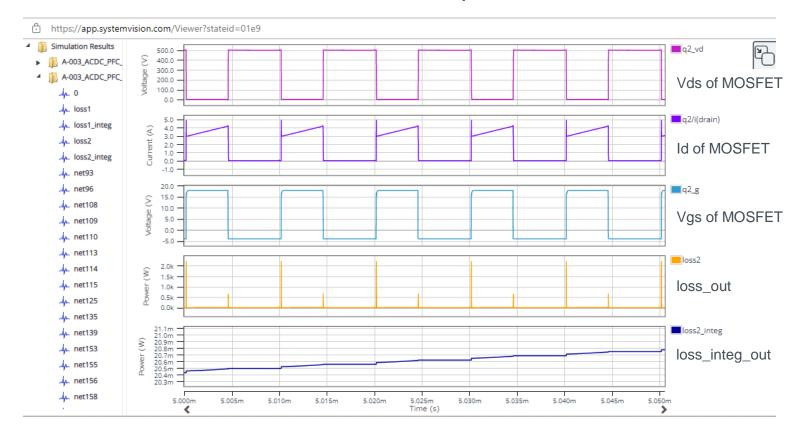


$$loss_out(t) = I(t) \times V(t)$$
$$loss_integ_out = \int_0^t loss_out(t)dt$$

I: Current through p1 to p1s

V: Voltage between p1s and p2

Waveform example



Notes

- 1) The information contained herein is subject to change without notice.
- Before you use our Products, please contact our sales representative and verify the latest specifications:
- 3) Although ROHM is continuously working to improve product reliability and quality, semiconductors can break down and malfunction due to various factors. Therefore, in order to prevent personal injury or fire arising from failure, please take safety measures such as complying with the derating characteristics, implementing redundant and fire prevention designs, and utilizing backups and fail-safe procedures. ROHM shall have no responsibility for any damages arising out of the use of our Poducts beyond the rating specified by ROHM.
- 4) Examples of application circuits, circuit constants and any other information contained herein are provided only to illustrate the standard usage and operations of the Products. The peripheral conditions must be taken into account when designing circuits for mass production.
- 5) The technical information specified herein is intended only to show the typical functions of and examples of application circuits for the Products. ROHM does not grant you, explicitly or implicitly, any license to use or exercise intellectual property or other rights held by ROHM or any other parties. ROHM shall have no responsibility whatsoever for any dispute arising out of the use of such technical information.
- 6) The Products specified in this document are not designed to be radiation tolerant.
- 7) For use of our Products in applications requiring a high degree of reliability (as exemplified below), please contact and consult with a ROHM representative: transportation equipment (i.e. cars, ships, trains), primary communication equipment, traffic lights, fire/crime prevention, safety equipment, medical systems, servers, solar cells, and power transmission systems.
- 8) Do not use our Products in applications requiring extremely high reliability, such as aerospace equipment, nuclear power control systems, and submarine repeaters.
- 9) ROHM shall have no responsibility for any damages or injury arising from non-compliance with the recommended usage conditions and specifications contained herein.
- 10) ROHM has used reasonable care to ensure the accuracy of the information contained in this document. However, ROHM does not warrants that such information is error-free, and ROHM shall have no responsibility for any damages arising from any inaccuracy or misprint of such information.
- 11) Please use the Products in accordance with any applicable environmental laws and regulations, such as the RoHS Directive. For more details, including RoHS compatibility, please contact a ROHM sales office. ROHM shall have no responsibility for any damages or losses resulting non-compliance with any applicable laws or regulations.
- 12) When providing our Products and technologies contained in this document to other countries, you must abide by the procedures and provisions stipulated in all applicable export laws and regulations, including without limitation the US Export Administration Regulations and the Foreign Exchange and Foreign Trade Act.
- 13) This document, in part or in whole, may not be reprinted or reproduced without prior consent of ROHM.



Thank you for your accessing to ROHM product informations. More detail product informations and catalogs are available, please contact us.

ROHM Customer Support System

http://www.rohm.com/contact/